# De-Wipe Investigation report

Assessing De-Wipes ability to remove dioxins (PCDD/Fs) and polycyclic aromatic hydrocarbons (PAHs) from different surfaces Report Number: R/DW001/F Manchester Metropolitan University



### Contents

Exec	utive Summary	1
(1)	Introduction	1
(2)	Method	3
(3)	Results	9
(4)	Conclusions and recommendations	15
(5)	References	15

## **Executive Summary**

#### Aim

The primary aim of this investigation was to undertake controlled laboratory testing to assess the effectiveness of a De-wipe at removing contamination likely to be experienced from fire debris. Two classified pollutants; polycyclic aromatic hydrocarbons (8 most toxic tested) and hydrochloride dioxins (17 most toxic tested)

#### Approach

We undertook an investigation to assess the performance of the De-Wipe against other technologies in a controlled laboratory setting. Two classes of pollutants were investigated, dioxins (PCDD/Fs and polycyclic aromatic hydrocarbons (PAHs). Both are carcinogenic compounds that have been previously identified in fire debris and so pose a potential health risk to the UK Fire and Rescue Services. Wipe tests were performed on three different surfaces (skin, polycarbonate and rubber), solvent extracted and analysed by gas chromatography with tandem mass spectrometry.

#### **Results and Conclusions**

The results of this investigation concluded that the De-Wipe is effective at removing dioxins and PAHs from skin.

#### (1) Introduction

Emissions of polycyclic aromatic hydrocarbons (PAHs) and polychlorinated dibenzo*p*-dioxins and dibenzofurans (PCDD/Fs) are (by-)products of combustive and industrial processes (Bumb et al., 1980; Rappe, 1996; Hsu et al., 2011). A variety of materials that emit PCDD/Fs and PAHs during (accidental) fires, including wood, polyvinylchloride (PVC) and chlorinated compounds (Vikelsøe and Johansen, 2000; Blomqvist et al., 2007; Hsu et al., 2011). Flame-retardants are commonly used in commercial and residential materials, i.e. "altering" the material to become harder to burn, due to fire safety regulations to protect people and premises from fire (UK: *The Regulatory Reform (Fire Safety) Order 2005*; (UK Government, 2005; Betts, 2008; Morgan and Wilkie, 2010).

Firefighters are exposed to various toxic chemicals, both during and while cleaning up after fires, including PAHs, polychlorinated biphenyls (PCBs), polychlorinated dibenzo-p-dioxins and dibenzofurans (PCDD/Fs), (heavy) metals and various combustion by-products (O'Keefe et al., 1985; Brandt-Rauf et al., 1988; Bolstad-Johnson et al., 2000; Schecter et al., 2002; Edelman et al., 2003; Hsu et al., 2011; Shaw et al., 2013). Extent and nature of exposure are highly variable and are dependent on number of fires, types of firefighting performed and personal habits (Shaw et al., 2013). However, exposure to compounds, such as PAHs and PCDD/Fs is related to severe human health impacts, e.g. cytotoxicity and mutagenicity and carcinogenicity of PCDD/Fs and PAHs (IARC, 2002, 2010; Shaw et al., 2013; Oliveira et al., 2017). As first responders to fire incidents, firefighters are often systematically exposed to significant amounts of these thermal by-products, causing increased rates of disease and long-term health problems amongst the firefighting community, for instance cancers, e.g. bladder, kidney, lung and leukaemia (Stec et al., 2018).

Personal protective equipment (PPE), protecting the firefighter against safety risks and hazards, e.g. the lungs from breathing contaminated air and the body from extreme heat (HSE, 2019). However, a large number of potential harmful compounds have been measured on firefighter PPE, including PAHs and flame-retardants (Stull et al., 2009; Baxter et al., 2010, 2014, Alexander and Baxter, 2014, 2016; Easter et al., 2016; Fent et al., 2017). Occupational exposure to these toxins of firefighters has been associated with excessive morbidity and mortality (Soteriades et al., 2011; Gaughan, Piacitelli, et al., 2014; Gaughan, Siegel, et al., 2014; Oliveira et al., 2017).

The procedure for cleaning the fire crew's PPE, also known as 'turnout gear', varies by county level and station (Baxter et al., 2014). Fire departments are encouraged to regularly clean and repair firefighter equipment, either by professional cleaning services or centralised locations (Walker and Stull, 2006). However, wear and cleaning processes can damage materials over time and cleaning might not be effective enough to remove contaminants, resulting in reduced protection from potential harmful toxins (Mueller, 1991; Walker and Stull, 2006; Stec et al., 2018). Additionally, chemicals can penetrate through the protective equipment and permeate into fibres and coatings, remaining for long periods of time (Walker and Stull, 2006). Due to permeation and penetration of contaminants, as well as cross-transfer of contaminants from gear to skin, skin exposure is one of the major exposure route for firefighters (Fent et al., 2017). Less volatile substances could also be transferred to vehicles and living spaces used by the fire department crew (Brown et al., 2014; Shen et al., 2015; Fent et al., 2017).

It is therefore necessary to identify potential additional methods to efficiently clean firefighters and their PPE from harmful contaminants. In this study, different surfaces, including skin, polycarbonates (substitute for helmet/mask) and rubber (substitute for self-contained breathing apparatus [SCBA] equipment) were tested, using the available technologies presented in Table 1..

Table 1: Materials and cleaning agents tested within this study. Surfaces were wiped two
times (x2) with specific product

		Products				
		De-Wipe	OtherWipe1	OtherWipe2	OtherWipe3	OtherWipe4
es	Plastic	x2	x2	x2	x2	x2
Surfaces	Skin	x2	x2	x2	x2	x2
SL	Rubber	x2	x2	x2	x2	x2

#### (2) Method

A schematic overview of the surface wiping procedure and extraction method is illustrated in Figure 1.

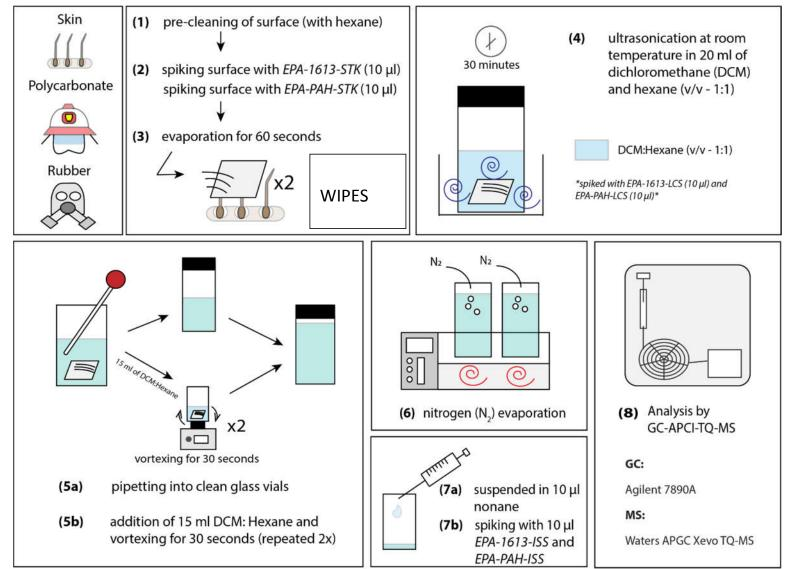


Figure 1: Schematic overview of extraction method for dioxins, furans and PAHs from tested surfaces (skin, polycarbonate and rubber), wiped with different available products.

#### (3) Results

Wipe extracts were analysed for 17 2378- substituted PCDD/Fs, and 8 PAHs containing 4- or more rings (i.e. 4-, 5- and 6-ring PAHs). Seventeen of the 210 PCDD/Fs were targetted as these were the 2378- chlorine subsituted congeners that pose the greatest health risks. Eight of the 16 US EPA prioirty PAHs were targetted as losses of lower ring PAHs are common at low temperatures and PAHs containing 4 or more rings are more commonly created through combustion processes.

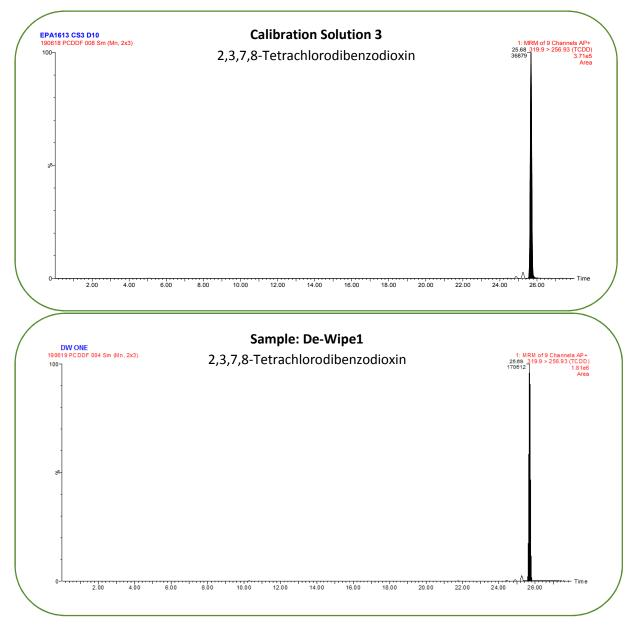
The results of this investigation indicates that the De-Wipe is effective at removing dioxins and PAHs from skin.

Pollutant	Average % removal
Most Harmful Chlorinated Dioxin (tested 17)	99 %
Most Harmful PAH (tested 8)	90 %

Pollutant	% removal
Dibenzo(a,h)anthracene	94 %
Benzo(a)pyrene	92 %
2,3,7,8 TCDD - Tetrachlorodibenzodioxin	98 %
2,3,4,7,8 PeCDF - Pentachlorodibenzofurans	81 %

# 2,3,7,8-Tetrachlorodibenzodioxin

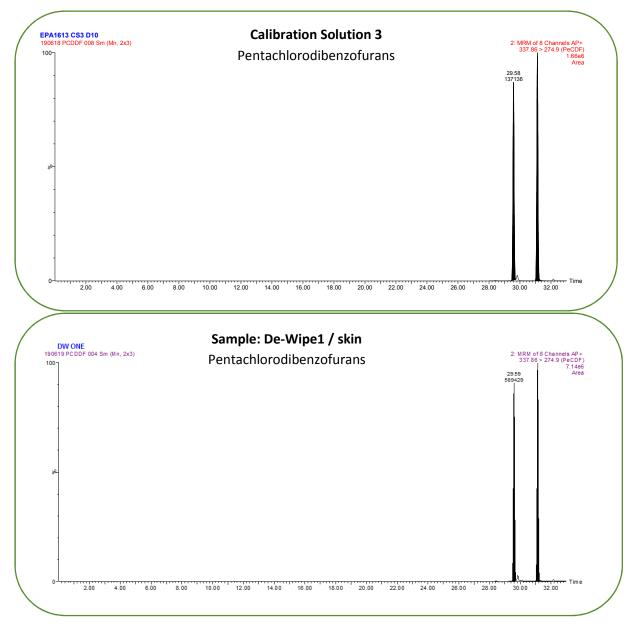
EPA-1613STOCK (supplied by Wellington Laboratories Inc., Canada): U.S. EPA Method 1613 Native PCDD/PCDF Stock Solution/Mixture



Analysed by	Authorised by	Manchester
Daniel Niepsch	Dr David Megson	Metropolitan
18&19 <sup>th</sup> June 2019	6 <sup>th</sup> August 2019	University

## Pentachlorodibenzofurans

EPA-1613STOCK (supplied by Wellington Laboratories Inc., Canada): U.S. EPA Method 1613 Native PCDD/PCDF Stock Solution/Mixture

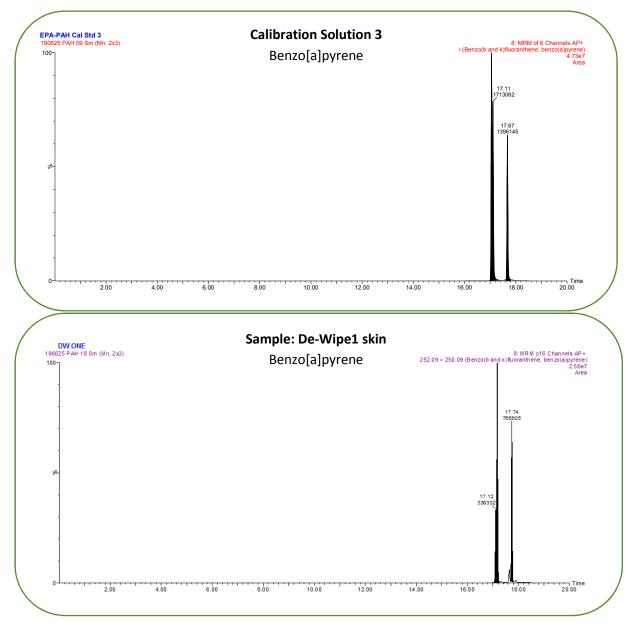


Peak 1: 1,2,3,7,8-PeCDF Peak 2: 2,3,4,7,8-PeCDF

Analysed by	Authorised by	Manchester
Daniel Niepsch	Dr David Megson	Metropolitan
18&19 <sup>th</sup> June 2019	6 <sup>th</sup> August 2019	University

# Benzo[a]pyrene

EPA-PAH-STK (supplied by Wellington Laboratories Inc., Canada): *Polycyclic Aromatic Hydrocarbon (PAH) Native Stock Solution* 

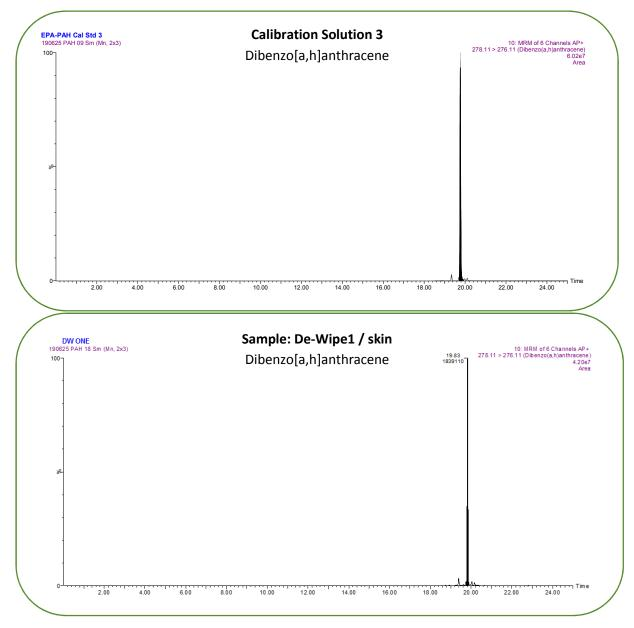


Peak 1: Benzo[b]fluoranthene Peak 2: Benzo(k)fluoranthene Peak 3: Benzo[a]pyrene

Analysed by	Authorised by	Manchester
Daniel Niepsch	Dr David Megson	Metropolitan
25 <sup>th</sup> June 2019	6 <sup>th</sup> August 2019	University

# Dibenzo[a,h]anthracene

EPA-PAH-STK (supplied by Wellington Laboratories Inc., Canada): *Polycyclic Aromatic Hydrocarbon (PAH) Native Stock Solution* 



Analysed by	Authorised by	Manchester
Daniel Niepsch	Dr David Megson	Metropolitan
25 <sup>th</sup> June 2019	6 <sup>th</sup> August 2019	University

#### (4) Conclusions and recommendations

These results are highly encouraging and conclude that the De-Wipe is able to remove dioxins and PAHs from skin.

### (5) References

Alexander, B. M. and Baxter, C. S. (2014) 'Plasticizer contamination of firefighter personal protective clothing - A potential factor in increased health risks in firefighters.' *Journal of Occupational and Environmental Hygiene*. DOI: https://dx.doi.org/10.1080/15459624.2013.877142.

Alexander, B. M. and Baxter, C. S. (2016) 'Flame-retardant contamination of firefighter personal protective clothing – A potential health risk for firefighters.' *Journal of Occupational and Environmental Hygiene*. DOI: https://dx.doi.org/10.1080/15459624.2016.1183016.

Baxter, C. S., Hoffman, J. D., Knipp, M. J., Reponen, T. and Haynes, E. N. (2014) 'Exposure of firefighters to particulates and polycyclic aromatic hydrocarbons.' *Journal of Occupational and Environmental Hygiene*, 11(7). DOI: https://dx.doi.org/10.1080/15459624.2014.890286.

Baxter, C. S., Ross, C. S., Fabian, T., Borgerson, J. L., Shawon, J., Gandhi, P. D., Dalton, J. M. and Lockey, J. E. (2010) 'Ultrafine particle exposure during fire suppression-is it an important contributory factor for coronary heart disease in firefighters?' *Journal of Occupational and Environmental Medicine*. DOI: https://dx.doi.org/10.1097/JOM.0b013e3181ed2c6e.

Betts, K. S. (2008) 'New thinking on flame retardants.' Environmental Health Perspectives, 116(5).

Blomqvist, P., Persson, B., Simonson, M. and National, S. (2007) 'Fire Emissions of Organics into the Atmosphere.' DOI: https://dx.doi.org/10.1007/s10694-007-0011-y.

Bolstad-Johnson, D. M., Burgess, J. L., Crutchfield, C. D., Storment, S., Gerkin, R. and Wilson, J. R. (2000) 'Characterization of firefighter exposures during fire overhaul.' *American Industrial Hygiene Association Journal*. DOI: https://dx.doi.org/10.1080/15298660008984572.

Brandt-Rauf, P. W., Fallon, L. F., Tarantini, T., Idema, C. and Andrews, L. (1988) 'Health hazards of fire fighters: exposure assessment.' *Occupational and Environmental Medicine*. DOI: https://dx.doi.org/10.1136/oem.45.9.606.

Brown, F. R., Whitehead, T. P., Park, J. S., Metayer, C. and Petreas, M. X. (2014) 'Levels of nonpolybrominated diphenyl ether brominated flame retardants in residential house dust samples and fire station dust samples in California.' *Environmental Research*. DOI: https://dx.doi.org/10.1016/j.envres.2014.08.022.

Bumb, R. R., Crummett, W. B., Cutie, S. S., Gledhill, J. R., Hummel, R. H., Kagel, R. O., Lamparski, L. L., Luoma, E. V., Miller, D. L., Nestrick, T. J., Shadoff, L. A., Stehl, R. H. and Woods, J. S. (1980) 'Trace chemistries of fire: A source of chlorinated dioxins.' *Science*. DOI: https://dx.doi.org/10.1126/science.6159682.

Easter, E., Lander, D. and Huston, T. (2016) 'Risk assessment of soils identified on firefighter turnout gear.' *Journal of Occupational and Environmental Hygiene*. DOI: https://dx.doi.org/10.1080/15459624.2016.1165823.

Edelman, P., Osterloh, J., Pirkle, J., Caudill, S. P., Grainger, J., Jones, R., Blount, B., Calafat, A., Turner, W., Feldman, D., Baron, S., Bernard, B., Lushniak, B. D., Kelly, K. and Prezant, D. (2003) 'Biomonitoring of Chemical Exposure among New York City Firefighters Responding to the World

Trade Center Fire and Collapse.' *Environmental Health Perspective*, 111 pp. 1906–1911. DOI: https://dx.doi.org/http://dx.doi.org/10.1289/ehp.6315.

Fent, K. W., Alexander, B., Roberts, J., Robertson, S., Toennis, C., Sammons, D., Bertke, S., Kerber, S., Smith, D. and Horn, G. (2017) 'Contamination of firefighter personal protective equipment and skin and the effectiveness of decontamination procedures.' *Journal of Occupational and Environmental Hygiene*, 14(10) pp. 801–814. DOI: https://dx.doi.org/10.1080/15459624.2017.1334904.

Gaughan, D. M., Piacitelli, C. A., Chen, B. T., Law, B. F., Virji, M. A., Edwards, N. T., Enright, P. L., Schwegler-Berry, D. E., Leonard, S. S., Wagner, G. R., Kobzik, L., Kales, S. N., Hughes, M. D., Christiani, D. C., Siegel, P. D., Cox-Ganser, J. M. and Hoover, M. D. (2014) 'Exposures and cross-shift lung function declines in wildland firefighters.' *Journal of Occupational and Environmental Hygiene*. DOI: https://dx.doi.org/10.1080/15459624.2014.895372.

Gaughan, D. M., Siegel, P. D., Hughes, M. D., Chang, C. Y., Law, B. F., Campbell, C. R., Richards, J. C., Kales, S. F., Chertok, M., Kobzik, L., Nguyen, P. son, O'Donnell, C. R., Kiefer, M., Wagner, G. R. and Christiani, D. C. (2014) 'Arterial stiffness, oxidative stress, and smoke exposure in wildland firefighters.' *American Journal of Industrial Medicine*. DOI: https://dx.doi.org/10.1002/ajim.22331.

HSE (2019) 'Risk at Work - Personal protective equipment (PPE)'.

Hsu, J.-F., Guo, H.-R., Wang, H. W., Liao, C.-K. and Liao, P.-C. (2011) 'An occupational exposure assessment of polychlorinated dibenzo-p-dioxin and dibenzofurans in firefighters.' *Chemosphere*, 83(10) pp. 1353–1359. DOI: https://dx.doi.org/10.1016/j.chemosphere.2011.02.079.

IARC (2002) 'IARC Monographs on the Evaluation of Carcinogenic Risks to Humans: Volume 82'. Lyon.

IARC (2010) 'IARC monographs on the evaluation of carcinogenic risks to humans.' *IARC Monographs on the Evaluation of Carcinogenic Risks to Humans*. Lyon: International Agency for Research on Cancer (IARC).

Morgan, A. B. and Wilkie, C. A. (2010) 'An Introduction to Polymeric Flame Retardancy, Its Role in Materials Science, and the Current State of the Field.' *In* Wilkie, C. A. and Morgan, A. B. (eds) *Fire Retardancy of Polymeric Materials, Second Edition.* 2nd ed., Boca Raton, FL: CRC Press.

Mueller, K. (1991) 'Prevention of HIV transmission in the workplace: Category II (emergency service) workers.' *American Industrial Hygiene Association Journal*. DOI: https://dx.doi.org/10.1080/15298669191364389.

O'Keefe, P. W., Silkworth, J. B. and Gierthy, J. F. (1985) 'Chemical and biological investigations of a transformer accident at Binghamton, NY.' *Environmental Health Perspectives*.

Oliveira, M., Slezakova, K., Alves, M. J., Fernandes, A., Teixeira, J. P., Delerue-Matos, C., Pereira, M. do C. and Morais, S. (2017) 'Polycyclic aromatic hydrocarbons at fire stations: firefighters' exposure monitoring and biomonitoring, and assessment of the contribution to total internal dose.' *Journal of Hazardous Materials*, 323, February, pp. 184–194. DOI: https://dx.doi.org/10.1016/j.jhazmat.2016.03.012.

Rappe, C. (1996) 'Sources and Environmental Concentrations of Dioxins and Related Compounds.'PureandAppliedChemistry,68(9)pp.1781–1789.DOI:https://dx.doi.org/10.1351/pac199668091781.

Schecter, A., Pavuk, M., Amirova, D. A., Grosheva, E. I., Päpke, O., Ryan, J., Adibi, J. and Piskac, A. L. (2002) 'Characterization of dioxin exposure in firefighters, residents, and chemical workers in the Irkutsk Region of Russian Siberia.' *Chemosphere*. DOI: https://dx.doi.org/10.1016/S0045-6535(01)00197-7.

Shaw, S. D., Berger, M. L., Harris, J. H., Yun, S. H., Wu, Q., Liao, C., Blum, A., Stefani, A. and

Kannan, K. (2013) 'Persistent organic pollutants including polychlorinated and polybrominated dibenzo-p-dioxins and dibenzofurans in firefighters from Northern California.' *Chemosphere*, 91(10) pp. 1386–1394. DOI: https://dx.doi.org/10.1016/j.chemosphere.2012.12.070.

Shen, B., Whitehead, T. P., McNeel, S., Brown, F. R., Dhaliwal, J., Das, R., Israel, L., Park, J. S. and Petreas, M. (2015) 'High levels of polybrominated diphenyl ethers in vacuum cleaner dust from California fire stations.' *Environmental Science and Technology*. DOI: https://dx.doi.org/10.1021/es505463g.

Soteriades, E. S., Smith, D. L., Tsismenakis, A. J., Baur, D. M. and Kales, S. N. (2011) 'Cardiovascular disease in US firefighters: A systematic review.' *Cardiology in Review*. DOI: https://dx.doi.org/10.1097/CRD.0b013e318215c105.

Stec, A. A., Dickens, K. E., Salden, M., Hewitt, F. E., Watts, D. P., Houldsworth, P. E. and Martin, F. L. (2018) 'Occupational Exposure to Polycyclic Aromatic Hydrocarbons and Elevated Cancer Incidence in Firefighters.' *Scientific Reports*. Springer US, 8(1) pp. 4–11. DOI: https://dx.doi.org/10.1038/s41598-018-20616-6.

Stull, J., Dodgen, C., Connor, M. and McCarthy, R. (2009) 'Evaluating the Effectiveness of Different Laundering Approaches for Decontaminating Structural Fire Fighting Protective Clothing.' *In Performance of Protective Clothing: Fifth Volume*. DOI: https://dx.doi.org/10.1520/stp14086s.

UK Government (2005) 'Regulatory Reform (Fire Safety) Order 2005'.

Vikelsøe, J. and Johansen, E. (2000) 'Estimation of dioxin emission from fires in chemicals.' *Chemosphere*, 40(2) pp. 165–175. DOI: https://dx.doi.org/10.1016/S0045-6535(99)00231-3.

Walker, S. and Stull, J. O. (2006) 'Evaluation of the Cleaning Effectiveness and Impact of Esporta and Industrial Cleaning Techniques On Firefighter Protective Clothing Technical Report'.

DW ONE Time 2.00 4.00 6.00 8.00 10.00 12.00 14.00 16.00 18.00 20.00 22.00 24.00 26.00 % 0 100 190619 PCDDF 004